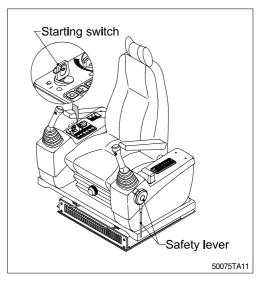
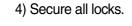
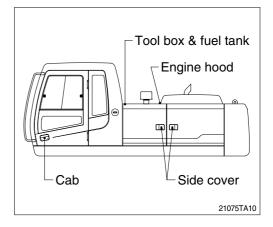
5. FIXING THE MACHINE

- 1) Lower down the working device on the loading plate of trailer.
- 2) Keep the safety lever on the LOCK position.
- 3) Turn OFF all the switches and remove the key.







5) Place timber underneath of the track and fix firmly with wire rope to prevent the machine from moving forward, backward, right or left.

